BBC MORLD SECOND EDITION Student's Book and eBook **STARTER** Pearson 10-25 <A1/A1

# Contents

Get started!	O.1 How do you spell th The alphabet   Spelling wor This is pp. 6-7	nat? rds/names   I'm   I like   He/She likes	O.2 Numbers and colours Numbers   Colours pp. 8-9		
	Vocabulary	Grammar	Grammar	Speaking	
Family and friends	Family     Possessive 's	VIDEO ► It's Granny's birthday! • to be affirmative • my, your	The Terrific Two — Dug's family album • to be negative • Countries and nationalities	VIDEO Nice to meet you! Introductions	
	pp. 12–13	pp. 14–15	pp. 16–17	p. 18	
	BBC CULTURE English		_		
My things  2	• Clothes	• this, that, these, those • Adjectives	The Terrific Two — Dug's new suit • to be questions and short answers	VIDEO ► What's your name? Asking for personal information	
	pp. 26–27	p. 28–29	pp. 30–31	p. 32	
		llaboration Make decisions as a group Great			
In the house	In the house	VIDEO ▶ There's a phone on the sofa! • there is/there are affirmative • Prepositions of place	The Terrific Two – Dug and Coco • there is/there are negative and questions	VIDEO ▶ Where's the bathroom? Having a guest	
	pp. 42–43	pp. 44–45	pp. 46–47	p. 48	
	BBC CULTURE What d	o houses look like in the UK? VIDEO D Han	mpton Court Palace	,	
About me	• Face, eyes, hair	• have got affirmative and negative • Parts of the body	The Terrific Two — My favourite superhero! • have got questions and short answers	VIDEO <b>S</b> Sorry about that! Apologising	
	pp. 56–57	pp. 58–59	pp. 60–61	p. 62	
	SET FOR LIFE Sel	If-management Being organised Keeping th	ings tidy pp. 68–69		
Things I can do	Action verbs	VIDEO ▶ I can fix it!  • can affirmative and negative  • make, play, ride	The Terrific Two — Thank you, Superdug! • can questions and short answers	VIDEO Let's do something fun! Suggestions	
	pp. 72–73	pp. 74–75	pp. 76–77	p. 78	
	BBC CULTURE Young L	London VIDEO Free-time activities			
My day	Daily activities	VIDEO ▶ I listen to classical music.  • Present Simple affirmative	The Terrific Two – Dug's busy week  Adverbs of frequency  Days of the week	VIDEO ► The film starts at four o'clock. Telling the time	
6					
0	pp. 86–87	pp. 88–89	pp. 90–91	p. 92	
0	502	pp. 88–89  vironmental responsibility Repairing things or	***		
	502	1.0	***	new life! pp. 98–99	
	• Wild animals	vironmental responsibility Repairing things or  VIDEO ▶ 1 don't like cats!  • Present Simple negative  • Pets	r recycling them Give things a I  The Terrific Two – Superdug's interview  • Present Simple questions and short answers	new life! pp. 98–99  VIDEO O One ticket, please.  Buying a ticket	
Animals 7	• Wild animals  pp. 102–103	vironmental responsibility Repairing things or  VIDEO ▶ 1 don't like cats!  • Present Simple negative  • Pets  pp. 104–105	r recycling them Give things a r  The Terrific Two — Superdug's interview  • Present Simple questions	new life! pp. 98–99  VIDEO ▶ One ticket, please.	
	• Wild animals	vironmental responsibility Repairing things or  VIDEO ▶ 1 don't like cats!  • Present Simple negative  • Pets  pp. 104–105	r recycling them Give things a I  The Terrific Two – Superdug's interview  • Present Simple questions and short answers	new life! pp. 98–99  VIDEO O One ticket, please.  Buying a ticket	

GRAMMAR TIME pp. 132–139

# 0.3 In the classroom

Classroom objects | Classroom language pp. 10–11

Reading and Vocabulary	Listening and Writing	CLIL	Revision	Progress Check
Family photo album A blog post about a family Places	Best friends Listening: A podcast about best friends Writing: A blog post about your best friend Capital letters	Art: Families in Art. • Art	Vocabulary Activator p. 22 Revision p. 23	1-2 pp. 40-41  • Vocabulary and Grammar: open cloze • Speaking: answering
p. 19	p. 20	p. 21		<ul><li>questions</li><li>Listening: answering</li></ul>
Project: A digital presentation of a c	ountry pp. 24–25			questions
My things An article about a gadget • My things	My favourite things Listening: A dialogue about people and their things Writing: A blog post about your favourite things • Punctuation	Geometry: Shapes • Shapes	Vocabulary Activator p. 36 Revision p. 37	Reading: answering questions     Writing: a short text about you and your family
p. 33	p. 34	p. 35		
				1-4 pp. 70-71
A dream house A text about a skateboarder's dream house Household objects	My bedroom Listening: Descriptions of bedrooms Writing: A blog post about your bedroom • Apostrophes	Science: Materials • Materials	Vocabulary Activator p. 52 Revision p. 53	Vocabulary and Grammar: multiple choice, open cloze     Speaking: multiple choice, describing your
p. 49	p. 50	p. 51		favourite room in your
	eresting or unusual houses all over the world p			house and your favourite
Personality quiz A quiz about personalities Personality adjectives	Your favourite cartoon character Listening: A description of favourite cartoon characters Writing: A description of your favourite cartoon character • Paragraphs	Science: Genes - Adjectives	Vocabulary Activator p. 66 Revision p. 67	<ul> <li>person in your family</li> <li>Listening: matching</li> <li>Reading: multiple matching, True/False</li> <li>Writing: a description of your favourite place</li> </ul>
p. 63	p. 64	p. 65		
				1-6 pp. 100-101
Sign language A text about sign language Language	After-school clubs Listening: People talking about after-school clubs Writing: An ad for an after-school club Linkers: and, but	Music: Musical instruments • Musical instruments	Vocabulary Activator p. 82 Revision p. 83	<ul> <li>Vocabulary and Grammar: multiple choice, open cloze</li> <li>Speaking: multiple matching, answering</li> </ul>
p. 79	p. 80	p. 81		questions
	the fun things visitors can do in your area pp. 84	4–85		<ul> <li>Reading: multiple choice answering questions</li> </ul>
Interview with a traveller A text about a teenager's unusual life Months	A typical weekend Listening: A dialogue about friends and what they are doing Writing: A blog post about your typical weekend • before, after	Technology: The internet On the internet	Vocabulary Activator p. 96 Revision p. 97	Listening: multiple choice     Writing: a text about what you do on holiday
p. 93	p. 94	p. 95		1.0
				1-8 pp. 130-131
Amazing animals A text about three animals Adjectives	Looking after a pet Listening: A radio interview with a pet expert Writing: An email asking someone to look after your pet • Starting and ending an email	Science: The environment  • Where animal live	Vocabulary Activator p. 112 Revision p. 113	Vocabulary and Grammar: matching, open cloze     Listening: matching     Speaking: mini dialogues     Reading and Writing: matching texts with
	p. 110	p. 111		photos, completing a
p. 109				
	hotos and information about your ideal pets page 14 your lifestyle Listening: Two interviews with young athletes Writing: A blog post about your lifestyle Checking grammar	p. 114–115  Sports: Sports equipment  • Sports equipment	Vocabulary Activator p. 126 Revision p. 127	table, cloze  • Writing: a text about your favourite sport
Project: A digital presentation with p Healthy lifestyle Top tips for a healthy lifestyle	Your lifestyle Listening: Two interviews with young athletes Writing: A blog post about your lifestyle	Sports: Sports equipment		<ul> <li>Writing: a text about</li> </ul>

# Family and friends

# **VOCABULARY**

Family | Countries and nationalities | Places | Art

# **GRAMMAR** *to be* affirmative | *to be* negative | *my, your* | possessive 's























1.1

# Vocabulary

# Family

1 Read the words below. What do they mean?

brother dad daughter grandad granny mum sister son

# 2 • 1.1 Listen and repeat.

# **VOCABULARY** Family

mother mum father dad parents grandfather grandad grandmother granny son daughter brother sister aunt uncle cousin

3 Complete the table with family words from the Vocabulary box.

He	She
father	mother grandmother
son	
uncle	sister
	cousin

4 Match 1–4 with a–d.

1	father	a	grandad
2	grandmother	b	dad
3	mother	c	granny
4	grandfather	d	mum



# **WATCH OUT!**

Paul = Mark's father Evita = Rosa's daughter


5 Look at the family tree on page 12 and write the names.

1	Mark's grandfather	<u>Vittorio</u>
2	Mark's sister	
3	Mark's aunt	
4	Mark's cousins	
5	Mark's grandmother	

6 Look at the family tree on page 12 again. Complete each sentence with one of the names below.

~	olin's Julia's aul's Rosa's	
1	Colin is <i>Mai</i>	<u>k's</u> uncle.
2	Julia is	sister.
3	David is	son.
4	Anna is	daughte
5	Vittorio and	l Agatha are
	parents.	
6	Evita is	cousin.

7 1.2 Listen and choose T (true) or F (false). Then listen again and check your answers.





1 T/F

2 T / F





3 T/F

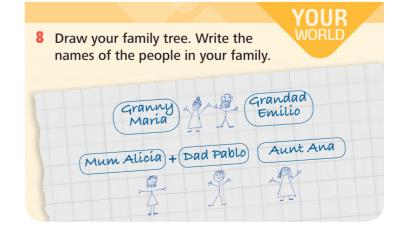
4 T/F





5 T / F

6 T / F



# to be affirmative

VIDEO



# IT'S GRANNY'S BIRTHDAY!

Sophie is Jen and Alex's grandmother. Today is Sophie's birthday. She is seventy years old.





Alex: It's Aunt Megan!

Megan: Hello, Alex! Hold this, please.

Be careful! It's Granny's birthday cake.

Alex: It's OK. I've got it!



Megan: Happy birthday, Mum! Here's your present.

Sophie: Thank you, my darling.

Dad: Hello, sister!



0

1 (2 4) 1.3 Watch the video. Then listen and read. Answer the question.

How old is Jen and Alex's granny today?

2 Read the sentences. Mark them T (true) or F (false). Correct the false sentences.

Granny isn't very happy.
 Granny's name is Sophie.
 T / F
 There's a present for Alex in the box.
 Dad is Megan's brother.
 T / F

3 (1) 1.4 Listen and repeat. Find these expressions in the story.

SOUNDS GOOD!

Hold this, please. •
Be careful! • I've got it!

- 4 Jen and Alex's mum says 'Oh, no!' Why? Have a class vote. Choose the correct answer.
  - a The cake is a mess.
  - b It isn't Granny's cake.
  - c A mouse is in the box.
- 5 () 3 (1) 1.5 Now watch or listen and check.

6 Study the Grammar box. Then watch.

GRAMMAR to be affirmative					
Long form	Short form				
am eleven.	I'm eleven.				
You <mark>are</mark> eleven.	You're eleven.				
He/She/It is eleven.	He/She/It's eleven.				
We are eleven. We're eleven.					
You <mark>are</mark> eleven.	You're eleven.				
They <mark>are</mark> eleven.	They're eleven.				



- 7 Find the sentences in the story on page 14. Complete the sentences with the missing word.
  - 1 She <u>is</u> seventy years old.
  - 2 'I \_\_\_\_\_\_ so happy!'
  - 3 'You \_\_\_\_\_ here!'
  - 4 'It \_\_\_\_\_ Granny's birthday cake.'
  - 5 'We \_\_\_\_\_ ready for the cake!'
- 8 Choose the correct option.
  - 1 You are / is ready.
  - 2 I is / am here.
  - 3 We am / are happy!
  - 4 It are / is a present for you.
  - 5 They is / are at Granny's house.
- 9 Rewrite the sentences in Exercise 8 in your notebook, using the short form of the verb to be.
  - 1 You're ready.

# **WATCH OUT!**

 $I \rightarrow my$  It's my birthday.

I'm ten!

you → your It's your birthday.

You're eleven!

- **10** Complete the sentences with my or your.
  - 1 Alex: Granny, here's *your* birthday card!
  - 2 Sophie: I'm very happy! \_\_\_\_\_ family is here!
  - 3 Alex: \_\_\_\_\_ birthday cake is in this box, Granny.
  - 4 Jen: Sophie is \_\_\_\_\_ granny too!
- 11 (1) 1.6 How old are they? Complete the sentences. Then listen and check.

1	Lucas: I'm eleven.—		10
2	Lian: Alex and I		16
3	Lucas: My brother		11
4	Lian to Jen: You	, right? 🔪	12

12 Complete the text with am, are or is.



My name <sup>1</sup><u>is</u> Lian and I <sup>2</sup>\_\_\_\_ twelve years old. Alex and I <sup>3</sup>\_\_\_\_\_ best friends and classmates. Jen <sup>4</sup>\_\_\_\_ ten years old. We <sup>5</sup>\_\_\_\_ friends too.

**13** Read the text in Exercise 12 again. Then write about you and your friends.

My name \_\_\_\_\_ and I \_\_\_\_\_

14 Read the poem. Make changes to talk about a friend or classmate.





I'm twelve today, Hip, hip, hooray!

Let's have a break

And eat some cake!

Kelly's thirteen today ...

to be negative

# The Terrific Two – Dug's family album









- 1 Look at the cartoon. How many types of dogs can you see?
- 2 (1) 1.7 Listen and read. What nationality is Uncle Roberto?
- 3 Read the sentences. Mark them T (true) or F (false).
  - 1 Uncle Roberto is a superhero.
    2 Aunt Gigi is French.
    3 Dug's parents are superheroes.
    4 Dug is happy in the photo.
    5 Dug's mum is British.
    T / F

4 Study the Grammar box. Then watch.

GRAMMAR to be negative					
Long form	Short form				
I am not British.	I'm not British.				
You are not British.	You aren't British.				
He/She/It is not British.	He/She/It isn't British.				
We are not British.	We aren't British.				
You are not British.	You aren't British.				
They are not British.	They aren't British.				



- 5 In your notebook, write negative sentences. Use the long form of the verb to be.
  - 1 Dug is French. Dug is not French.
  - 2 Kit is a dog.
  - 3 Dug's parents are superheroes.
  - 4 Dug: 'I am happy.'
  - 5 Kit: 'You are in the photo, Dug.'
  - 6 Dug is orange.
- 6 Rewrite the sentences in Exercise 5 in your notebook. Use the short form of the verb to be.
  - 1 Dug isn't French.
- 7 (1) 1.8 Look, listen and repeat.



**8** Look at the flags. Complete the sentences about Dug's family with is or isn't.



In your notebook, write sentences about Kit's friends and family.



10 Choose your nationality and WORLD play Three Guesses.

A: You're Spanish!

B: No, I'm not Spanish.

A: You're British!

B: No, I'm not British.

A: You're Turkish!

B: Yes, I'm Turkish.

# Speaking

# Introductions



Hi, Mum! Jen: Hi, kids! Mum:

Mum, this is Lucas. Jen:

> He's our new neighbour. Lucas, this is my mum.

Hello, Lucas. Nice to meet you. Mum: Nice to meet you too, Mrs Newman. Lucas:

Mum: Jen, your bag!

Jen: Sorry, Mum. Let's go, Lucas.

- 1 6 4) 1.9 Watch the video. Then listen and read. What is Jen's family name?
- 2 1.10 Listen and repeat.

# **SPEAKING** Introductions

A: Mum, this is Lucas. He is my friend/classmate Lucas, this is my mum.

B: Hello, Lucas. Nice to meet you.

C: Nice to meet you too.

3 (1) 1.11 Put the dialogue in the correct order. Then listen and check.


1 b 3 \_\_\_ 4 \_\_

a Desi: Nice to meet you too, Lisa. b Adam: Lisa, this is Desi. He's my best

friend.

Hello, Desi. Nice to meet you. c Lisa: d Adam: Desi, this is my cousin, Lisa.

- 4 In groups of three, act out the dialogue in Exercise 3.
- 5 Choose the best answer.
  - 1 A: Hello, I'm George.
    - B: a Very well, thanks.
      - b I've got it!
      - c Nice to meet you, George.
  - 2 A: Mum, this is Sam.
    - B: a He's my classmate.
      - b Hello, Sam.
      - c Hold this, please.
  - 3 A: Kate, this is my sister, Lisa.
    - B: a Be careful!
      - b Hi, Lisa. Nice to meet you.
      - c She's my friend.



# Reading and Vocabulary

# Family photo album



# My family album

I'm Alice! I'm thirteen. I'm from London in the UK. This is my family album.



This is my favourite photo. I'm four and my sister Isabel is six. In this photo we are at my granny's house in London. Granny is Dad's mum. She's fun!



My cousin Tommy, Isabel and Lare in this photo, I'm nine, Tommy's ten and Isabel's eleven.



And this is my family: Mum, Dad, Isabel and me, I'm eleven and Isabel's thirteen. We're on holiday in France.

- 1 (1) 1.12 Read and listen to Alice's blog. Find Alice in photos A, B and C.
- 2 Read the blog again. Complete the sentences with one word in each gap.
  - 1 Isabel is Alice's <u>sister</u>.
  - 2 Tommy is Isabel's \_
  - 3 Granny is Alice's dad's \_\_\_\_\_
  - 4 Granny's \_ \_\_\_\_\_ is in London.
- 3 Read the sentences. Mark them T (true) or F (false).
  - 1 Alice is eleven in photo C. T / F
  - 2 They're on holiday in France in photo A.
- T / F T / F
- 3 They're in the park in photo B.
- 4 Tommy is eleven in photo B. T / F
- 5 Photo A is Alice's favourite. T / F
- 4 (1) 1.13 Listen and repeat.

# **VOCABULARY** Places

at home at school in the park on holiday **5** Look at the pictures and write the places.











6 Work in pairs. Go to page 140. Take turns describing the photos.

Unit 1

# **Listening and Writing**

Best friends

# **INTERNATIONAL FRIENDSHIP DAY!**

Podcasts

**∡** Kids

" International Friendship



We think about our friends on International Friendship Day.

Listen to our podcast with your friends!

- 1 Look at the website. What is the podcast about?
- 2 (1) 1.14 Listen to the podcast. Match speakers 1-3 with photos of their best friends A-C.

1 Tom \_\_\_\_\_ 2 Maria \_\_\_\_ 3 Juan \_







- 3 (1) 1.14 Read the questions. Listen again. Write a number or a country.
  - 1 How old is Monica?

11

2 Where is Monica now?

3 How old is Shu?

and nationality.

4 Where are Ayla and Yusuf from?

4 Who is your best friend? Tell the class.

Check all the capital letters and write the final version of

5 Read about Alex and complete the table.

# My best friend

My name's Alex. I'm twelve and I'm from the UK. I'm British. My best



friend is Lian. She's twelve too. Lian is from the UK. Lian's dad is British. Lian's mum and granny are Chinese.

	Name	Age	Nationality	Country
Me	Alex			the UK
My best friend			British	

6 Study the Writing box. Then find the capital letters in the text in Exercise 5.

# **WRITING** Capital letters

Use a capital letter for names of people, countries and nationalities. Use a capital letter for the pronoun *I* and at the beginning of every sentence too.

My best friend is Jack.

I'm from France.

Maria and Juan are Spanish.

# **WRITING TIME**

7 Write about you and your best friend.



## Find ideas

Find a photo of you and your best friend.

Write about your name, age, country and nationality. My name's ...

I'm (ten/eleven/twelve ...).

I'm from ...

Write about your best friend's name, age, country

# **Check and write**

your text.

# Families in Art



1 (1) 1.15 Listen and repeat.

**VOCABULARY** 

Art

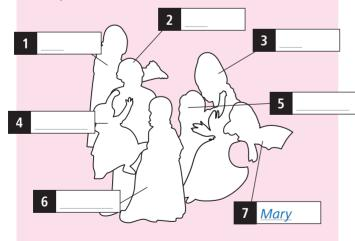
artist by children painting people picture

- In pairs, talk about a family photo. Who is in it?
- 3 Look at the painting above and read the text. Write the names of the people in the line drawing.

# The Copley family

By John Singleton Copley (1738–1815)

This is a painting of the artist's family. The people in the picture are John Singleton Copley; Mrs Copley; Mrs Copley's father, Richard Clarke; the Copleys' three daughters, Betsy (six), Mary (three) Susanna (baby), and son, John Junior (four).



- 4 Read the text again. Complete the sentences with one word in each gap.
  - 1 John Singleton Copley is the children's *father*.
  - 2 Richard Clarke is the children's \_\_\_\_\_\_.
  - 3 Mrs Copley is the children's \_\_\_\_\_\_.
  - 4 Betsy is Mary and Susanna's \_\_\_
  - 5 John Junior is the girls' \_

5 Look at paintings A-C. What is the nationality of the artists?







by John Everett Millais



- 6 Match the paintings A–C in Exercise 5 with their titles 1-3.
  - The artist's father 1
  - Portrait of the artist's uncle Henri and his cousin, Lucie
  - Portrait of Mrs William Evamy (the artist's aunt)
- 7 Work in pairs. Test your memory. Cover Exercises 5 and 6. Then take turns to make sentences and say if they are correct or incorrect.
  - 1 John Everett Millais / American
  - 2 Paul Cézanne / French
  - 3 Edgar Degas / British
  - 4 Mrs Evamy / Millais' mother
  - 5 Lucie / Degas' cousin
  - 6 Henri / Degas' father
  - A: John Everett MIllais is American.
  - B: No. He's British.
  - B: Paul Cézanne is French.
  - A: Yes. That's right.
- **8** Have a class vote about the paintings in this lesson. Which one do you like best?

# Vocabulary Activator

# 

# **Family**

aunt (n) brother (n) cousin (n) dad (n) daughter (n) father (n) grandad (n) grandfather (n) grandmother (n) granny (n) mother (n)

mum (n)

sister (n)

uncle (n)

son (n)

parents (n)

## **Countries and nationalities**

American (adj) British (adj) China (n) Chinese (adi) France (n) French (adj) Poland (n) Polish (adj) Spain (n) Spanish (adj) Turkey (n) Turkish (adj) the UK (n)

the USA (n)

# **Places**

at home at school in the park on holiday

### Art

artist (n) by (prep) children (singular: child) (n) painting (n) people (singular: person) (n) picture (n)

# **Extra words**

Be careful! best friend birthday (n) box (n) cake (n)

card (n) classmate (n) fat (adi) flag (n) hamster (n) happy (adj) Hold this, please. holiday (n) home (n) I've got it! Let's have a break. mouse (n) neighbour (n) Nice to meet you.

orange (adj)

portrait (n)

present (n)

1 Complete the puzzle with the family words in the wordlist.



3 Find words from the wordlist.

1 words that go with birthday cake, card, \_

2 words that go with country nationality,

3 groups of people neighbours, \_\_\_\_\_, family

**4 (**) 1.17 **PRONUNCIATION** /v/ or /b/ Listen and repeat.

Viv's best friends, Vincent and Brad, Are a bad brown dog And a very big cat!

2 What nationality are they? Where are they from?





# Revision

# Vocabulary

1 Complete the family words.

1	g <u>r</u> and <u>a</u> d	4	a t	7	co in
2	gr n y	5	$m \_\!$	8	s st r
3	un e	6	$d  \_  d$	9	b t er

2 Choose the odd one out.

1	a	Chinese	b	Spain	C	the UK
2	a	the USA	b	Turkish	c	the UK
3	a	France	b	Poland	c	Americar
4	a	Spanish	b	British	c	China
5	а	French	b	the USA	c	Polish

3 Look at the photos. Choose the correct option.



1 in the park / at school



2 on holiday / in the park



3 at school / on holiday



4 at school / at home

# **Grammar**

Complete the sentences. Use possessive 's.

1	Luke / cake	It's <u>Luke's cake</u> .
2	Granny / birthday	It's
3	Dad / sister	Megan is
4	Jen / brother	Alex is

5 Read and complete Maria's profile with am, are or is.

Mv nam	ne is Maria	. I <sup>1</sup> am	
	n. I <sup>2</sup>		
the USA. My best friend			
3	Isabel. Isa	bel	
4	British. W	e	
5	classmate	S.	
Isabel's two brothers			
6	my friend	s too	



6 Match 1–5 with a–e.

1	Jane's best
2	Your brother is
3	It's my

- That isn't
- My cousin
- a your schoolbag.
- b George is eleven.
- c friend is Spanish.
- d in my class.
- e birthday today!
- 7 Write negative sentences. Which sentences are true for you? Tell your partner.
  - 1 I'm fifteen. I'm not fifteen.
  - 2 My best friend is Spanish.
  - 3 My brother's name is Ben.
  - We're at home.
  - 5 It's my birthday.
  - 6 My neighbours are Chinese.

# **Speaking**

Mum: Nice to 4\_

8 Complete the dialogue with the words below. Then act out the dialogue in groups of three.

meet nice this this Jamie: Mum, <sup>1</sup> this is my friend, David. David, <sup>2</sup> \_\_\_\_\_ is my mum. David: Hello, Mrs Smith. 3 \_\_\_\_\_ to meet you. you too, David.

# English around the world CULTURE 2 Canada 3 Ireland 5 South Africa 7 New Zealand

# **WHO SPEAKS ENGLISH?**

The UK (United Kingdom): England, Wales, Scotland and Northern Ireland

Capital city: London

Population: 65 million people

Language: English

# The USA (United States of America)

Capital city: Washington Population: 324 million people Language: English and Spanish

# **Australia**

Capital city: Canberra

Population: 24 million people

Language: English

capital city (n) an important city where the government of a country, state, etc. is flag (n) a piece of cloth with a design on it that represents a country population (n) the number of people living in a country 1 Look at the map. Match countries 1, 4 and 6 with the words below.

Australia the UK the USA

- 2 (1) 1.18 People in the UK, the USA and Australia speak the same language. What language is it? Read, listen and check.
- 3 Look at the map and read the text again. Read 1–5 and follow the instructions.
  - 1 Choose the Australian flag.
    - a
- b
- \*
- 2 Complete the sentence: Scotland is in
- 3 Number the countries from 1 to 3 (very big, big, small number of people).
  - the UK the USA Australia
- 4 Choose the correct option. Canberra is in Australia / the USA.
- 5 Draw lines and make sentences.Ireland is in the UK.Northern Ireland is a country.
- 4 1) 1.19 Listen and match 1–3 with a–c.
  - Erin
     Peter
     Ollie
     is from the USA.
     is from Australia.
     or is from the UK.



- 5 7 Watch the video and answer the presenter's questions.
- **6** 7 Watch the video again. Choose the correct answer.
  - 1 The UK is the United Kingdom of Great Britain and
    - a Scotland. b Wales. c Northern Ireland.
  - 2 There are four ... in the UK.
    - a cities. b countries. c towns.

- 3 People from the UK are ...
  - a British. b English. c American.
- 4 London is a ... city.
  - a small and busy b big and green
  - c big and busy
- 7 Discuss in class. What new things did you learn from the video? Would you like to visit the UK? Why?/Why not?

# **PROJECT TIME**

**8** In groups, make a digital presentation about one of the countries below. Follow these steps.

the Republic of Ireland New Zealand the Republic of South Africa Canada

- In your group, collect information about the country. Answer these questions.
  - What is the capital city?
  - What is the population?
  - What is the language? / What are the languages?
- Find these things.
  - a map of the country
  - the flag of the country
  - photos of important and/or interesting places

- 3 Create your presentation.
  - Write your presentation.
  - Choose the photos to add to your presentation.
  - Read and check your presentation.
  - Share your presentation with the class.
  - Answer other students' questions.
  - Ask questions and comment on the other presentations.